Monthly Performance Report



Investment Objective of Punjab Pension Fund (PPF) is to generate revenue for the discharge of pension liabilities of the Government of Punjab.

Performance Review The Fund's Net Assets grew by 5.18% during 7M FY 2022-23.

Fixed Income Portfolio: During the period under review, the fund's Fixed Income portfolio which constitute around 78% of the Fund posted an annualized return of 14.69%. Although the Fund has a long-term investment objective, however, the OIC of the Fund kept the duration of its fixed income portfolio short which helped the Fund avoiding huge losses due to steep interest rate hike by the SBP. Presently, the major portfolio of the Fund is invested in floating rate bonds and short-term bank placements.

Equity Portfolio: The equity portfolio which constitute around 22% of the Fund posted holding period return of -6.4%.

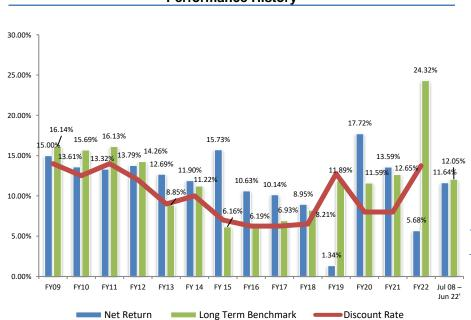
In January-23, the YoY CPI reached to 27.6%, while MoM inflation jumped by 288 basis points. Food and housing indices contributed the most towards higher inflation reading. The SBP has projected inflation for the current financial year in a range of 21-23%. The OIC shall keep close eyes on the upcoming monetary policy. The Fund will start building fixed rate bond portfolio in coming months. Whereas the Fund will keep its equity exposure near to strategic level while diversifying it.

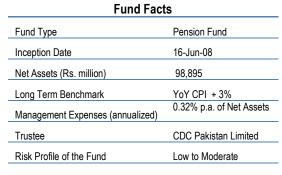
	Fund	Liability Estimate Fu	Fund Size	Estimated** 30-yr Pension	
	Performance*	d	(a)	Liabilities (b)	(a)/(b)
FY09	15.00%	22.38%	3.5	636.3	0.55%
FY10	13.21%	12.86%	12.1	718.1	1.69%
FY11	10.81%	40.03%	13.4	1005.6	1.33%
FY12	16.86%	40.03%	15.6	1408.1	1.11%
FY13	20.46%	40.03%	18.8	1971.8	0.95%
FY14	5.65%	40.03%	24.8	2761.1	0.90%
FY15	21.57%	40.03%	35.3	3866.5	0.91%
FY16	11.14%	14.12%	40.2	4412.5	0.91%
FY17	9.88%	14.12%	49.3	5035.7	0.98%
FY18	7.97%	14.12%	53.2	5746.9	0.93%
FY19	1.34%	14.12%	59.2	6558.5	0.90%
FY20	17.72%	-	76.3	6558.5	1.16%
FY21	13.59%	-	85.2	6558.5	1.30 %
FY22	5.68%	-	94.0	6558.5	1.43 %
7M FY23	5.18%	-	98.9	6558.5	1.51 %
Jul '08 to Jan '23	11.94%	18.98%			

*Including mark-to-market gain/lo	osses
-----------------------------------	-------

^{**}Based on actuarial reports of 30.6.2009, 30.6.2010, 30.6.2015 & 30.6.2019

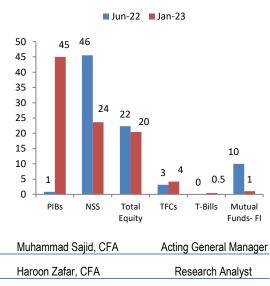
Performance History





Fund Size FY22-23	Rs. million
Designation Found Sine (4st Ind 2002)	04.000
Beginning Fund Size (1st Jul 2022)	94,026
Add: Contribution during the period	-
Add: Gain during period	5,049
Less: Expenses during the period	(180)
Ending Fund Size (31st January 2023)	98,895

Asset Allocation (% of Fund Size)



Ph.: 042-35882960-2