Monthly Performance Report





Investment Objective of Punjab Pension Fund (PPF) is to generate revenue for the discharge of pension liabilities of the Government of Punjab.

Performance Review The Fund's Net Assets grew by 6.90% during 9M FY 2022-23.

<u>Fixed Income Portfolio</u>: During the period under review, the fund's Fixed Income portfolio which constitute around 78% of the Fund posted an annualized return of 15.13%. Although the Fund has a long-term investment objective, however, the OIC of the Fund kept the duration of its fixed income portfolio short which helped the Fund avoiding huge losses due to steep interest rate hike by the SBP. Presently, the major portfolio of the Fund is invested in floating rate bonds and short-term bank placements.

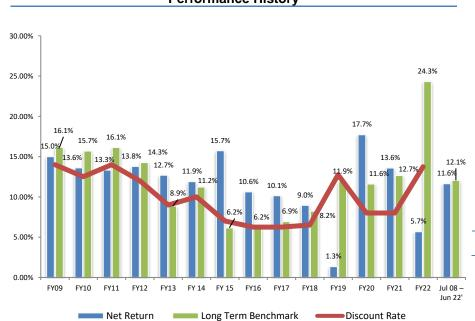
Equity Portfolio: The equity portfolio which constitute around 22% of the Fund posted holding period return of -6.2%.

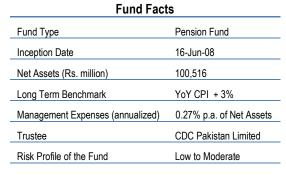
In March-23, the YoY CPI reached to 35.37%, while MoM inflation jumped by 3.72%. The inflation has recorded across all sectors especially NFNE sectors like tobacco which recorded 140% yoy increase. The SBP has projected inflation for the current financial year in a range of 27-29%. The Fund has passively started building fixed rate bond portfolio. Whereas the Fund will keep its equity exposure near to strategic level while diversifying it.

	Fund	Liability Estimate	Fund Size	Estimated** 30-yr Pension	
	Performance*	d	(a)	Liabilities (b)	(a)/(b)
FY09	15.00%	22.38%	3.5	636.3	0.55%
FY10	13.21%	12.86%	12.1	718.1	1.69%
FY11	10.81%	40.03%	13.4	1005.6	1.33%
FY12	16.86%	40.03%	15.6	1408.1	1.11%
FY13	20.46%	40.03%	18.8	1971.8	0.95%
FY14	5.65%	40.03%	24.8	2761.1	0.90%
FY15	21.57%	40.03%	35.3	3866.5	0.91%
FY16	11.14%	14.12%	40.2	4412.5	0.91%
FY17	9.88%	14.12%	49.3	5035.7	0.98%
FY18	7.97%	14.12%	53.2	5746.9	0.93%
FY19	1.34%	14.12%	59.2	6558.5	0.90%
FY20	17.72%	-	76.3	6558.5	1.16%
FY21	13.59%	-	85.2	6558.5	1.30 %
FY22	5.68%	-	94.0	6558.5	1.43 %
9M FY23	6.90%	-	100.5	6558.5	1.53 %
Jul '08 to Mar '23	11.92%	18.75%			

^{*}Including mark-to-market gain/losses

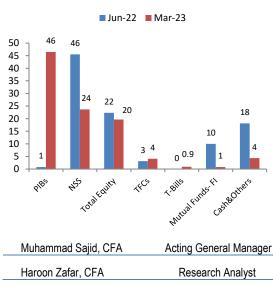
Performance History





Fund Size FY22-23	Rs. million	
Beginning Fund Size (1st Jul 2022)	94,026	
Add: Contribution during the period	-	
Add: Gain during period	6,684	
Less: Expenses during the period	(194)	
Ending Fund Size (31st March 2023)	100,516	

Asset Allocation (% of Fund Size)



Ph.: 042-35882960-2

^{**}Based on actuarial reports of 30.6.2009, 30.6.2010, 30.6.2015 & 30.6.2019